

SKA



HOLIDAY PREP BEST PRACTICES

Get ready for the holiday season with the Skai Retail Media playbook





The following proprietary presentation is given for general informational purposes only and shall be strictly confidential.



Introduction

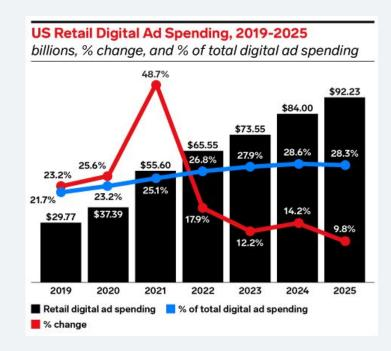
As you ready your 2023 holiday and Q4 marketing campaigns, the Skai Paid Retail Media team has created a toolkit to help you make the most of the year's biggest shopping season.

And, year-round, the Skai Team is here to support all of your omnichannel marketing efforts, with industry leading services and the Skai platform, designed to help you drive marketing performance across retail media, paid search, paid social, and app marketing at scale.

Keep reading for recommendations, tactics, and strategies from our retail media experts!

Digital Retail is enjoying more investment as a whole and as a percentage of total digital spend. \$73.55

Billion in Retail Digital Ad Spending, accounting for nearly 28% of all digital ad spending.



Projections for retail holiday spending are strong.



Growth expected YoY for Retail Holiday Spending reaching \$1.3B





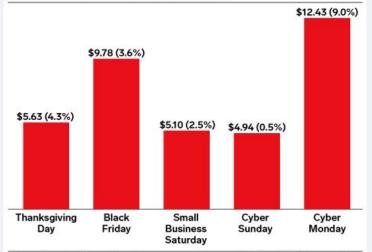
Cyber Five ecommerce sales grew better than expected as consumers shopped for deals in 2022.



Growth in Cyber Monday sales YoY

US Cyber Five Retail Ecommerce Holiday Season Sales, by Shopping Day, 2022



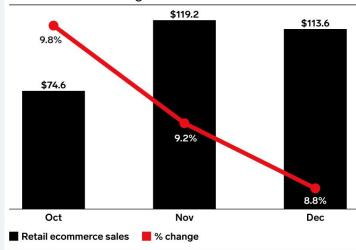


Note: sales are for New and Dec of each year: evoluties travel and event tickets, navments

Amazon's October Prime event pushed up shopping to October, shaping Q4 into two main spending events with slower spend in between.

Advertisers must allocate their marketing budget over this elongated period.

US Retail Ecommerce Sales, by Month, Q4 2022



millions and % change

Retail Media Holiday Toolkit

Phase 1

Lead up Prepare and set up for success

Plan campaigns, strategize monitoring, alerts, and optimization. Automate wherever possible.

skaì

Phase 2

Go Time

Launch, monitor, expand, and optimize


Identify opportunities to optimize and take action immediately. Phase 3

Lead out

Turn holiday learnings into 2024 strategy

Sustain momentum and use remarketing to convert customers who didn't purchase.

The following proprietary presentation is given for general informational purposes only and shall be kept strictly confidential





Phase 1: Lead up Prepare and set up for success



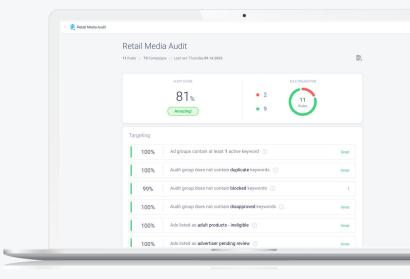


Phase 1: Lead up Set up and streamline campaigns

- ✓ Using Skai's Bulk Edits, pause and archive campaign elements that are no longer relevant to create a streamlined program.
- Double and triple check campaign setup with Audits to ensure the correct setup is being used, and that no issues will negatively impact advertising performance.



Ensure that your campaigns follow all of your best practices with their setup *before* the launch with **Audits**.



Prepare to monitor campaign health in real time

- Prepare to quickly analyze campaign performance and surface any issues that need to be addressed in Skai's Activation
 HQ, where you get a bird's eye view of performance.
- Perform Audits of your campaign setup to to ensure smooth ad delivery throughout the season.
- Keep campaigns on track all day long with
 Pacing Monitor.

SCENARIO

When preparing for the holiday rush, you'd like to find a way to streamline the campaign monitoring process. First, using **Dimensions and Categories** you label your holiday activity. Then, you create a view in **Activation HQ** that is filtered for your holiday campaigns only. Using the **Top Action Items** section you quickly audit your holiday activity at a high level daily and make informed changes.

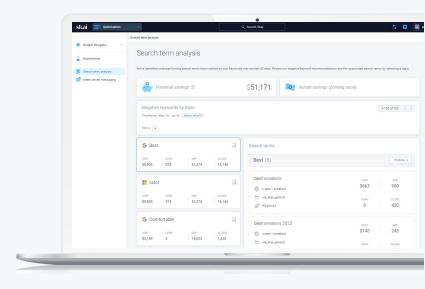


Keyword strategy musts for search term optimization

- Use historic holiday data to build a robust base of keywords for your Q4 campaigns.
- Identify and negate underperforming keywords with Search Term Analysis to focus spend where it's most impactful.
- Avoid wasted spend by honing in on your most valuable search terms and with Search Term Analysis.

SCENARIO

During the holidays your ads may show up for searches that include holiday search terms, but are not relevant to your business. Using the **Search Term Analysis** tool, you can easily find these underperformers and negate them so no money is wasted during peak season.

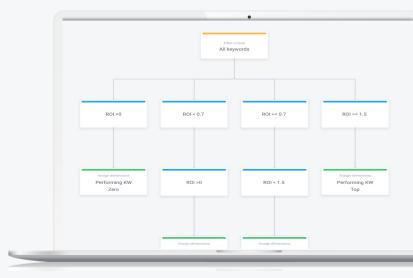


Automate now. Thank yourself later.

- Automate all possible campaign actions ahead of time, based on scheduling, budget, and KPI performance with Advanced Automated Actions.
- Build out, templatize, and automate core reporting and dashboards to ensure you stay on track to hit campaign targets.
- Advanced Automated Action templates for the holidays guide campaign performance, while Scheduled Reports and Pacing Monitor keep you in the know.

SCENARIO

During peak season, promotions often run only at specific times. This promotional ad copy may need to be turned on and off multiple times, and the general ads may need to be paused while the promotional copy runs. Using **Advanced Automated Actions**, you can create a decision tree to pause general campaigns and activate promotional campaigns simultaneously, saving you lots of time.



Know the Competition

- ✓ Use Competitive Insights to tag keywords and visualize SOV and competitive analysis. Then use the dashboard to:
 - ✓ Understand SOV at a glance so that you can take action to win market share across key retailers' digital shelves.
 - Drill down into keywords, placements, and brands to surface granular insights on impactful changes like average position.
 - Shorten time to competitive insights and action resulting in market share gains and more effective competitive conquesting.
 - Keep your eye on your biggest competitors and how you stack up against them.

SCENARIO

Your SOV dropped unexpectedly, possibly due to a new, aggressive competitor in the market. Consider bidding on their name, increasing your budget temporarily, or conquering their ASINs and keywords to regain share. Monitoring their behavior through **Skai's Competitive Insights** can also help you understand their strategy.

> Higher conversion rates (on average)

For clients that regularly used Skai's Competitive Insights compared to those who didn't*

Phase 1: Lead up Organize campaigns and campaign elements

- Utilize Dimensions and Categories to organize campaigns and support rapid analysis and optimization.
- Group campaigns in the Analysis Grid by initiative (e.g. Black Friday promos), product category (e.g. sports socks, baby products), brand name, and more to identify and take action faster.



Set Automated Actions based on Dimensions to automate optimization of campaigns on an hourly basis.

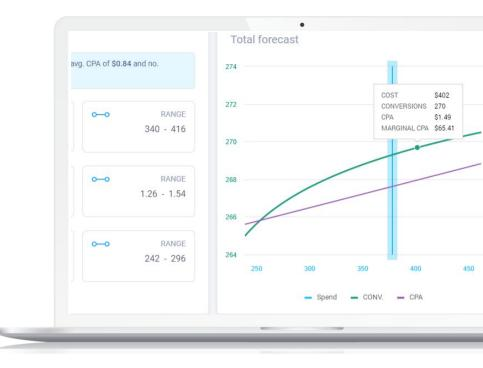
All profiles	🙏 Omnichannel 🗸					Group by		
Ad Groups		< 1 day		Channel Typ				
Add ~ Settings Actions ~ View ~ Expert/Import ~				1-4of4 < >	C III	道 ★	Ta I	Publisher
👾 No saved filters 🗸 + No filters defined								
GROUP	CTR	CONV.	COST	COST/CONV.	CONV. RATE	REV.	F	
V O Ecommerce	17.41%	148,662.99	\$1,977,608.27	\$13.30	8.29%	\$10,519,495.53		
Amazon	0.44%	1,101.99	\$2,675.63	\$2.43	35.62%	\$30,574.88		
AmazonDSP	0.45%	1.68	\$73.14	\$43.54	5.09%	\$719.52		
CitrusAd	43.41%	11,004.36	\$62,236.11	\$5.66	34.01%	\$246,133.37		
Criteo	5.46%	28,737.92	\$436,723.43	\$15.20	7.91%	\$1,933,454.90		
⊖ GoPuff	18.47%	6,533.20	\$5,185.45	\$0.79	500.63%	\$3,924.66		
Instacart	0.46%	1,180.80	\$2,766.20	\$2.34	74.55%	\$4,391.67		
C Kroger	86.33%	48,959.44	\$1,135,250.28	\$23.19	4.13%	\$6,804,279.82		
C Lowes	6.62%	7,587.04	\$4,200.80	\$0.55	1,151.30%	\$648.09		
O Macys	56.92%	19,563.68	\$200,021.12	\$10.22	14.16%	\$966,540.44		
Nectar360								
TOTAL	1.43%	157,098.63	\$5,328,646.94	\$33.92	2.31%	\$11,841,491.10		

Phase 1: Lead up Build a plan of action for every scenario

 Utilize Skai's Budget Navigator to forecast possible outcomes and support the management of daily budgets and KPI targets across paid search campaigns.



Whether KPIs are missed or your daily budgets need to be adjusted to reach your goals, Skai's **Budget Navigator** will help you prepare and have a plan for every scenario.




Phase 1: Lead up Use first-party data to drive campaign performance

- Using a First-Party Data integration, upload your preferred data into to the Skai platform to guide your campaign optimization and improve performance.
- Set up Custom Columns to add these new data metrics to the Skai grids for viewing alongside your performance metrics so you can take action.

SCENARIO

From cost of goods sold to product inventory, your unique first-party-data holds the key to which ads and campaigns are most effective and should be used to identify best and worst performing initiatives. Integrate this information with **Custom Columns** to improve your optimization.



Lead-Up Checklist

Content

- Update product detail page with video and A+ content feature products/Deals
- Create Amazon post to feature priority ASINs
- Update backend keywords and onsite SFO
- Have Holiday related images/videos for ads

Advertising in Skai



- Set your Automated Alerts
- Set your Automated Actions
 - - Tag your SOV keywords in **Competitive Insights**
- Turn off AI Dayparting and Portfolios \mathbf{V} ahead of a high-traffic event (like Black Friday)





Phase 2: Go Time Launch, monitor, expand, and optimize





Phase 2: Go-Time

Analyze in flight and take action quickly at scale

- Analyze ongoing performance across campaigns, ad groups, ads, and keywords in Skai's Performance Grids
- Use Bulk Actions to optimize campaigns including:
 - Copy
 E
 - Status
 - Budget

- Bids
- Match types
- Keyword text



In just a few clicks, perform rapid analysis and updates across thousands of ad entities with Skai **Performance Grids** and **Bulk Actions**.

	All profiles								
💼 Skai HQ 🗸 🗸	Ad Gro	ups						< Yesterday	
🔒 Profiles 🔹	Add - Settings	Actions View Export/Import						1 - 100 of 3.731	$\langle \rangle$
Portfolios	👾 No saved filt	ra v Publisher: Doogle +5	more × [+]						
Campaigns (1)	0 * =	AD GROUP NAME	AD GROUP S.	AD GROUP ID	PENDING UP_	PROFILE NA.	CAMPAIGN N.,	SEARCH BID	AD GROUP
🏹 Keywords 🛛 🕬 🔿	0 1	msan_adgroup		39661		US Retail	msan_test_a	\$0.05	
Keywords		msan_adgroup_2		39660		US Retail	maan_test_2	\$0.05	
Negative keywords	O G	Slingback Shoes - Exact	0	39638	đa	US Retail	GOOG_Mens	\$1.00	
👬 Product groups 📧	O G	Slingback Shoes - Phrase	Ch.	39637	đa	US Retail	GOOG_Mens	\$1.00	
 Products Locations 	G	Slingback Heels - Exact	ch.	39636	2g	US Retail	GOOG_Mens	\$1.00	
Creative center	G	Slingback Heels - Phrase	ch.	39635	đa	US Retail	GOOG_Mens	\$1.00	
Automated actions	G	Slingback Shoes - exact	Ċ1	39634	đa	US Retail	GOOG_Mens	\$1.00	
R Audits	G	Slingback Shoes - Broad	රා	39633	±₀.	US Retail	GOOG_Mens	\$1.00	
Campaign mirroring	G	Stiletto Heels - Phrase	ch.	39632	đa	US Retail	GOOG_Mens	\$1.00	
Ø Dimensions & categories	G	Stiletto Heels - Exact	Cu.	39631	đạ	US Retail	GOOG_Menta	\$1.00	
Negative keywords (legacy)	G	Womens Stiletto Sandals - Exact	chi	39630	đa	US Retail	GOOG_Mens	\$1.00	
Bulk changes	G	Womens Stiletto Sandals - Phra	ch	39629	t _a	US Retail	GOOG_Mens	\$1.00	
	O G	Stiletto Shoes - Phrase	r n	39628	1.	US Retail	GOOG Mens _	\$1.00	

Go Time: Checklist

- Confirm ads are live in the campaign and on Amazon with healthy inventory and buy box ownership.
- Make sure Skai notifications are on so that you don't miss any
 Automated Alerts
- Check email regularly for **Scheduled Reports** or other alerts
- Monitor placements on high conversion keywords
- Check competitor deals and category keywords
- Adjust bids as needed





Phase 3: Lead out Turn holiday learnings into 2024 strategy





Phase 3: Lead out

Analyze results and apply key takeaways

- Identify core trends, audience preferences, and untapped opportunities throughout the holiday season, and leverage them to start 2024 on the right foot.
- Sync data to other critical business systems to utilize across your marketing program.
- Test cross-channel campaign insights from your paid social and paid search initiatives in retail media campaigns.



Use **Dashboards** and **Analysis Grid** for visual representations of your accounts and to slice and dice the data.



Lead Out Checklist

- Run ASIN-level sales report to review YoY growth, and to analyze what strategies worked in 2023, what didn't, and areas for improvement
- Focus on retargeting campaigns as a cross-selling and upselling tool
- Use Skai Automated Actions to revert bids and budget to evergreen traffic
- Use Skai Search Term Analysis and Scheduled Reports to identify new keywords to add to your campaign
- Use Competitive Insights to compare your SOV changes before, during and after Holiday Season
- Review SOV to compare your strength in the category before, during and after Holiday Season
 - Reassess new AI Dayparting tips and schedule ads accordingly

Skai's advanced capabilities have you covered for all your omnichannel marketing needs **So you can enjoy the holiday season**

- 🗸 Skai HQ
- ✓ AI Dayparting
- ✓ Amazon Marketing Cloud
- ✓ Competitive Insights
- ✓ Budget Navigator
- ✓ Pacing Monitor
- ✓ Dimensions and categories
- ✓ Search Term Analysis

- ✓ Auditing
- ✓ Automated Actions
- ✓ First-party data ingestions
- ✓ Scheduled reporting
- Experiments
- \checkmark Bulk actions
- ✓ And more!









HOLIDAY PREP BEST PRACTICES

Reach out to the Skai Team with questions.

<u>skai.io</u>



The following proprietary presentation is given for general informational purposes only and shall be strictly confidential.